## SG01S-C18 UVC-only SiC based UV photodiode $A = 0.06 \text{ mm}^2$



### **GENERAL FEATURES**

#### Properties of the SG01S-C18 UV photodiode

- UVC-only sensitivity, compliant with DVGW W294 and DIN 19294
- PTB reported high chip stability
- Active Area A = 0.06 mm<sup>2</sup>
- TO18 hermetically sealed metal housing, 1 isolated pin and 1 case pin
- 10 mW/cm<sup>2</sup> peak radiation results a current of approx. 960 nA

#### About the sglux SiC UV photodiodes

SiC provides the unique property of extreme radiation hardness, near-perfect visible blindness, low dark current, high speed and low noise. These features make SiC the best available material for visible blind semiconductor UV detectors. By standard our SiC detectors can be permanently operated at up to 170°C. A 350°C version is available. The temperature coefficient is also low, < 0.1%/K. Because of the low noise (dark current in the fA range), very low UV irradiance can be measured reliably. Please note that this device needs an appropriate signal transducer (see typical circuit on page 3). The photodiodes are available with seven different active chip areas from  $0.06 \text{ mm}^2$  up to  $36 \text{ mm}^2$ . Standard version is broadband UVA-UVB-UVC. Four filtered versions lead to a tighter sensitivity range. All photodiodes have a hermetically sealed metal housing (TO type), either a 5.5 mm diameter (TO18) or 9.2 mm (TO5) Further option is either a 2 pin header (1 isolated, 1 grounded) or a 3 pin header (2 isolated, 1 grounded) as well as the SG03 series for vacuum UV measurement below 200 nm or the 6H series for enhanced UVA sensitivity range, SMD packaged photodiodes, and photodiodes with circular active are for a more homogenous field of view.

### NOMENCLATURE

66...

/	J			
S, D, L, F, XL	nothing, A, B, C, C-LED or E	18, 18ISO90, 18S, 5, 5ISO90	nothing, Lens, D	
Chip area	Spectral response	Housing	Special	
<b>S</b> 0.06 mm²	<b>nothing = broadband</b> $\lambda_{max} = 280 \text{ nm}$ $\lambda_{S10\%} = 221 \text{ nm} \dots 358 \text{ nm}$	<b>18</b> 2-pin TO18 housing, h = 5.2 mm, 1 pin isolated, 1 pin grounded	Lens with concentrating	
<b>D</b> 0.50 mm <sup>2</sup>	<b>A</b> = UVA $λ_{max} = 331 \text{ nm}$ $λ_{S10\%} = 309 \text{ nm} \dots 367 \text{ nm}$	<b>18ISO90</b> 3-pin TO18 housing, h = 5.2 mm, 2 pins isolated, 1 pin grounded	lens, TO5 only	
<b>L</b> 1.00 mm <sup>2</sup>	<b>B</b> = UVB λmax = 280 nm $ λS10% = 231 nm 309 nm$	<b>185</b> 2-pin TO18 housing, h = 3.7 mm, 1 pin isolated, 1 pin grounded	<b>D</b> with diffuser for cosine FOV	
<b>F</b> 1.82 mm <sup>2</sup>	<b>C = UVC</b> $\lambda_{max} = 275 \text{ nm}$ $\lambda_{S10\%} = 225 \text{ nm} \dots 287 \text{ nm}$	<b>5</b> 2-pin TO5 housing, h = 4.3 mm for broadband; h = 6.7 mm for filtered UVA, UVB, UVC, UVI		
<b>XL</b> 7.60 mm <sup>2</sup>	<b>E = UV-Index</b> spectral response according to ISO 17166	<b>515090</b> 3-pin TO5 housing, h = 4.2 mm, 2 pins isolated, 1 pin grounded		

**sg**<sub>LUX</sub> GmbH | Richard-Willstätter-Str. 8 | D–12489 Berlin | Tel. +49 30 5301 5211 | welcome@sglux.de | www.sglux.de Rev. 7.0 Our company is subject to quality management according to ISO9001:2015 - TÜV Rheinland certificate number 011002300303.



# SG01S–C18 UVC-only SiC based UV photodiode A = 0.06 mm<sup>2</sup>

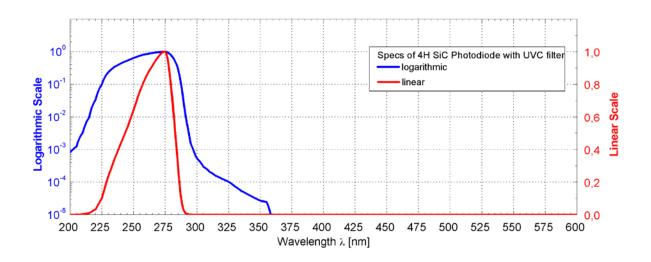


2/4

### SPECIFICATIONS

Symbol	Value	Unit
S <sub>max</sub>	0.160	AW -1
$\lambda_{max}$	275	nm
-	225 287	nm
VB	> 10 <sup>10</sup>	-
А	0.06	mm²
ld	0.2	fA
С	15	рF
lo	960	nA
T <sub>c</sub>	< 0.1	%/K
T <sub>opt</sub>	-55 +170	°C
$T_{stor}$	-55 +170	°C
$T_{sold}$	260	°C
$V_{Rmax}$	20	V
	S <sub>max</sub> λ <sub>max</sub> - VB A Id C Io Tc Topt Tstor Tsold	$\begin{array}{cccc} S_{max} & 0.160 \\ \lambda_{max} & 275 \\ - & 225 \dots 287 \\ VB & > 10^{10} \\ \end{array}$ $\begin{array}{cccc} A & 0.06 \\ ld & 0.2 \\ C & 15 \\ lo & 960 \\ T_{c} & < 0.1 \\ \end{array}$ $\begin{array}{cccc} T_{c} & < 0.1 \\ \end{array}$

### NORMALIZED SPECTRAL RESPONSIVITY



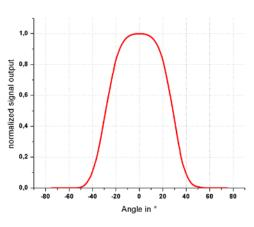
**sg**<sub>LUX</sub> GmbH | Richard-Willstätter-Str. 8 | D–12489 Berlin | Tel. +49 30 5301 5211 | welcome@sglux.de | www.sglux.de Rev. 7.0 Our company is subject to quality management according to ISO9001:2015 - TÜV Rheinland certificate number 011002300303.

## **SG01S–C18** UVC-only SiC based UV photodiode A = 0.06 mm<sup>2</sup>



3/4

### FIELD OF VIEW

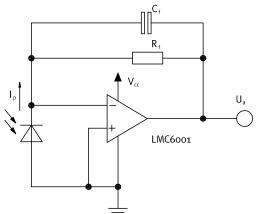


## Measurement Setup:

lamp aperture diameter: 10 mm distance lamp aperture to second aperture: 17 mm second aperture diameter: 10 mm distance second aperture to detector: 93 mm

pivot level = top surface of the photodiode window

TYPICAL CIRCUIT



### DRAWINGS

Calculations and Limits:

 $U_a = I_p x R_f = o \dots \sim V_{cc}$ 

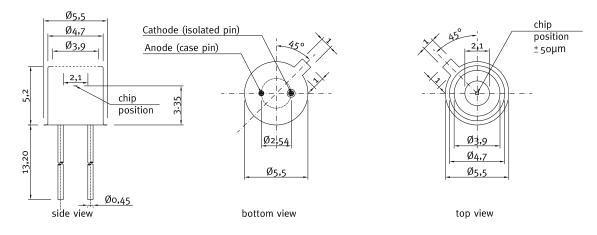
U<sub>a,max</sub> depends on load and amplifier type

 $\begin{array}{l} R_{f} = \mbox{10} k\Omega \ ... \ \sim \ \mbox{10} G\Omega, \ C_{f} \geq \mbox{3pF} \\ \mbox{Recommendation:} \ R_{f} x \ C_{f} \geq \mbox{10}^{-3} s \\ I_{p,max} = U_{a,max} \ \div \ R_{f} \end{array}$ 

Bandwidth = DC ...

$$\frac{1}{2\pi \text{ x } \text{ R}_{\text{f}} \text{ x } \text{ C}_{\text{f}}}$$

Example:  $I_p$ = 20nA,  $R_f$ =100M $\Omega$ ,  $C_f$ =100 pF  $U_a$ = 20 x 10<sup>9</sup>A x 100 x 10<sup>6</sup> $\Omega$  = 2V



**sg***LUX* GmbH | Richard-Willstätter-Str. 8 | D–12489 Berlin | Tel. +49 30 5301 5211 | welcome@sglux.de | www.sglux.de Rev. 7.0 Our company is subject to quality management according to ISO9001:2015 - TÜV Rheinland certificate number 011002300303.

# SG01S-C18 UVC-only SiC based UV photodiode A = 0.06 mm<sup>2</sup>





### APPLICATION NOTE FOR PHOTODIODES

For correct reading of the photodiode the current (and NOT the voltage) must be analyzed. This requires a short circuiting of the photodiode. Usual approaches are using a **Picoamperemeter** or a **transimpedance signal transducer** circuit as shown on page 3.

## UPGRADE TO A TOCON OR A PROBE



- **TOCONs = UV** sensors with integrated signal transducer
- SiC based UV hybrid detector with signal transducer (0–5V output), no additional amplifier needed, direct connection to controller, voltmeter, etc.
- Measures irradiance from 1.8 pW/cm<sup>2</sup> up to 18 W/cm<sup>2</sup>
- UV broadband, UVA, UVB, UVC or Erythema measurements



#### Miniature housing with M12x1 thread for the TOCON series

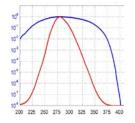
- Optional feature for all TOCON detectors
- Robust stainless steel M12x1 thread body, supply voltage 7...24 V
- Integrated sensor connector (Binder 4-Pin plug) with 2m connector cable
- Easy to mount and connect, increased EMC safety



#### UV probes

- Different housings e.g. with cosine response or water pressure proof
- Different electronic outputs configurable (voltage, current loop, USB, Modbus, CAN)
- Good EMC safety for industrial applications

### CALIBRATION SERVICE



- PTB traceable calibrations and measurements:
- Calibration of sensors for irradiance measurements
- Calibration of UV sensors on discrete wavelengths
- Determination of a specific spectral sensor responsivity